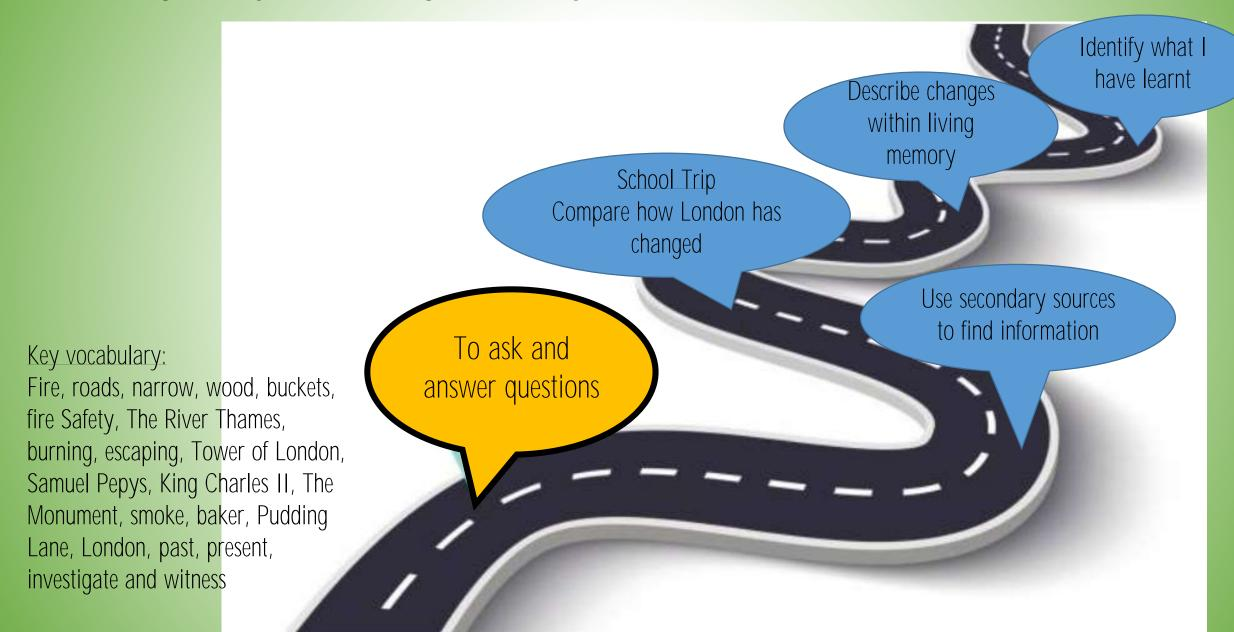
Our Geography Learning Journey



Wb: Monday 26th February 2024



LQ: Can I use a compass?

Steps to Success




All – I know what a compass is.

Most – I can use a compass to navigate a friend.

Some – I can use directional language to navigate a friend.



compass



STAR WORDS

north



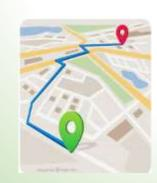
west











route



TPs – What is a compass? How do we use it?

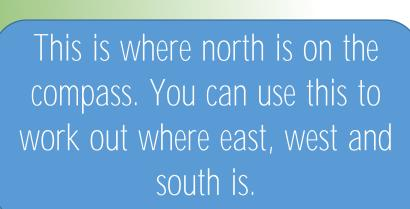
Today we are going to use compasses.

A compass has four directions - north,
east, south and west.



The needle always points north, so when that is lined up with the map it is easy to see in which direction things are.

TPs – Where is north on the compass?






Using the compass, point to where east is, point to south. Stand up and turn facing west.



TPs:

If north is this way, where would east be?

Stand up in the direction of north, this will help you find out where the other direction will be.



TPs:

If north is this way? Where would west be?

Stand up in the direction of north, this will help you find out where the other direction will be.



TPs:

If north is this way, where would south be?

Stand up in the direction of north, this will help you find out where the other direction will be.

Let's watch a video to show us how to use a compass.



https://www.youtube.com/watch?v=_4b9tVmmFJE

TPs:

What direction does a needle on a compass always point to?

What's the phrase you can say to remember compass directions?

Now I am going to use a compass to direct someone to the sink.



I am going to give directions using directional language: turn forward north east south west

TPs:
How should I use the compass?

How can I check that I am giving the right direction?



Work in partners to direct a friend to somewhere in the classroom/ hall/ playground using a compass.

Remember to use the correct directional language, so that your friend can follow instructions.

-North

-East

-South

-West

Remember that the needle always points to north.